

UBS Global Consumer Conference March 12, 2014



Forward Looking Statements

- Certain statements made in this presentation that are not based on historical information are forward-looking statements which are made pursuant to the safe harbor provisions of the Private Securities Litigation Reform Act of 1995.
- These statements are neither promises nor guarantees, but are subject to a variety of risks and uncertainties, many of which are beyond our control, which could cause actual results to differ materially from those contemplated in these forward-looking statements.
- Investors are cautioned not to place undue reliance on these forward-looking statements, which speak only as of the date hereof. iRobot Corporation undertakes no obligation to update or revise the information contained in this presentation, whether as a result of new information, future events or circumstances or otherwise.
- This presentation contains various non-GAAP financial measures as defined by SEC Regulation G, including Adjusted EBITDA, which we define as Earnings Before Interest, Taxes, Depreciation, Amortization, merger and acquisition expenses, restructuring expenses, net intellectual property litigation expenses and non-cash stock compensation expense. The most directly comparable GAAP financial measures and a reconciliation of the differences between the GAAP financial measures and the non-GAAP financial measures are posted on the investor relations page of our web site at www.irobot.com.
- For additional disclosure regarding these and other risks faced by iRobot Corporation, see the disclosure contained in our public filings with the Securities and Exchange Commission.



iRobot – The Robot Company

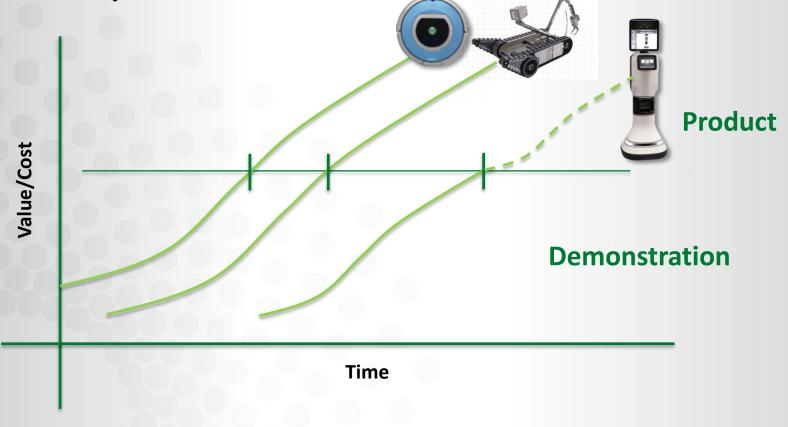
- Empowering people to accomplish more through practical robots
- Portfolio of robotic technology solutions currently serving 3 market verticals:
 - Home maintenance market Roomba, Scooba, Braava, Mirra
 - Defense & Security SUGV, FirstLook, PackBot
 - Emerging video collaboration markets Ava 500, RP-VITA
- Huge addressable markets
 - Formidable IP portfolio
 - Market-leading brand recognition
 - First mover advantage
 - Limited competition

More than two decades of global robotic-technology market leadership



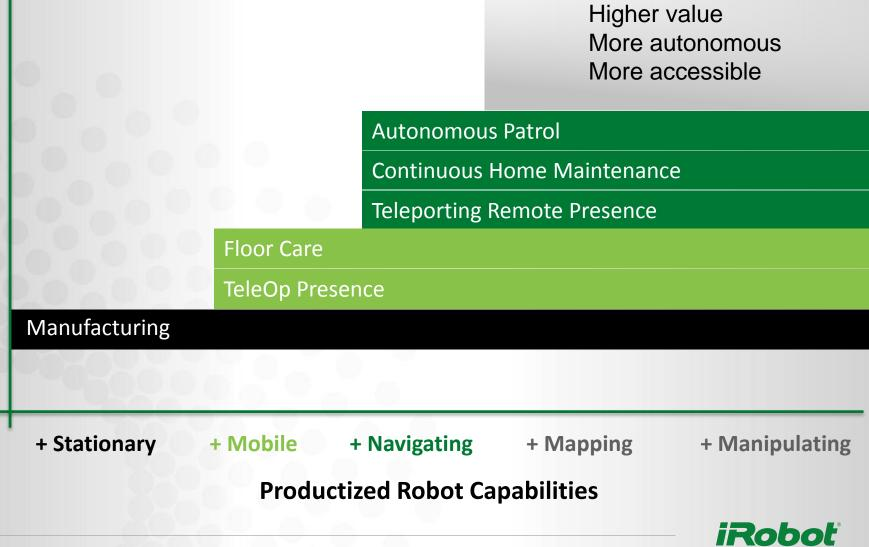
The Emerging Robot Industry

New capabilities unlock new opportunities to cross the relevancy threshold



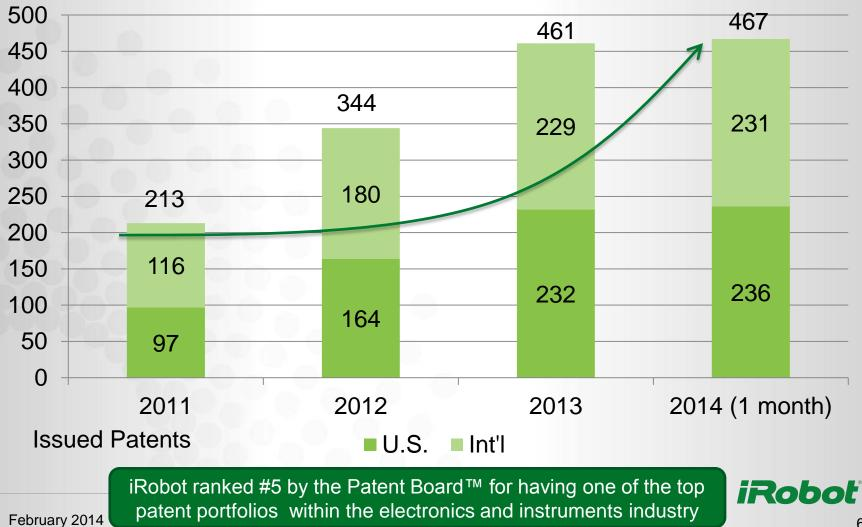


Unlocking the Potential



Value

Formidable Patent Portfolio



Home Robot Products





Flagship product Driving iRobot revenue growth New iRobot Roomba[®] 880 Vacuum Cleaning Robot

More Than 10 Million Home Robots Sold Since 2002 Currently Sold in More Than 50 Countries



New iRobot Roomba 880 Revolutionary AeroForce[™] Extractors





New Features:

- •Removes up to 50 percent more dirt, dust, hair and debris.
- •Virtually maintenance free AeroForce Extractors eliminate tangled hair.
- 5x more powerful vacuum than previous Roomba models.
- Holds 60 percent more dirt in the high capacity bin.
- Delivers double the cleaning cycles over the life of the robot, with the new XLife battery.



iRoboť

New iRobot Scooba 450 Wet Floor Scrubbing System



New Features:

- Three-Cycle Cleaning Process sweeps and pre-soaks, scrubs, finishes with squeegee; 3x more effective than previous models
- iAdapt® Responsive Navigation optimized for wet floor care
- **Two cleaning options –** 40-minute cycle or 20-minute cycle for smaller spaces
- Uses same accessories as Roomba Virtual Wall® Barriers, wall chargers and batteriers
- Significantly improved user interface easier to use and clean

iRobot's most advanced Scooba

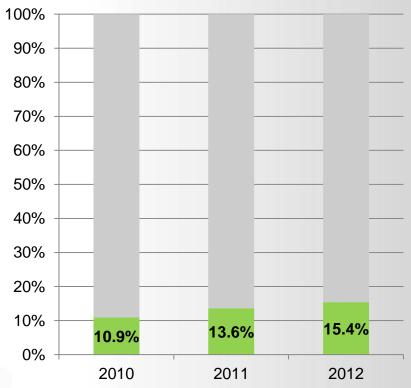


Robotic Vacuum Market

Robotic Vacuum Revenues*



Robotic Vacuums as % of Vacuum Market**



Strong growth continues in robotic vacuum cleaning market

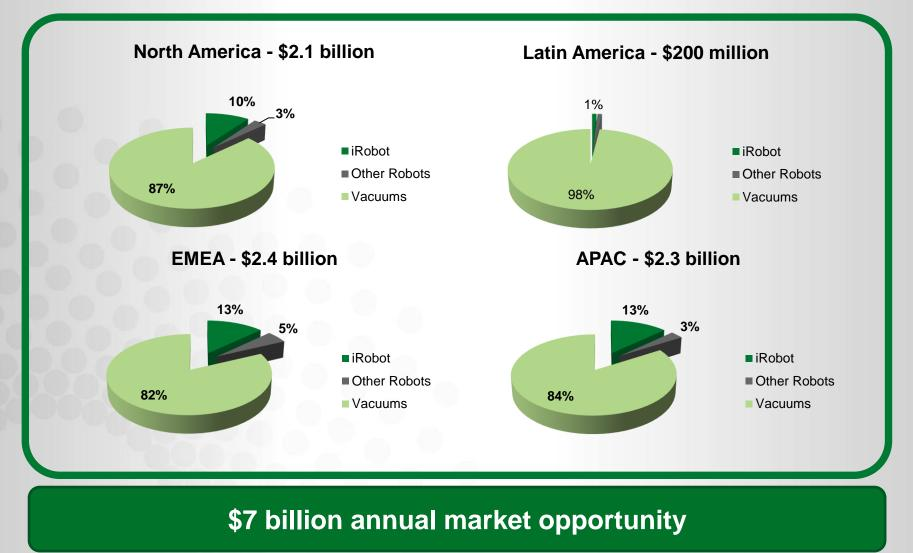
Source: *GfK – April 2013

**Vacuum cleaners >\$200/robotic vacuum revenues

***Units purchased/number of households in markets tracked

iRoboť

Huge Addressable Markets*

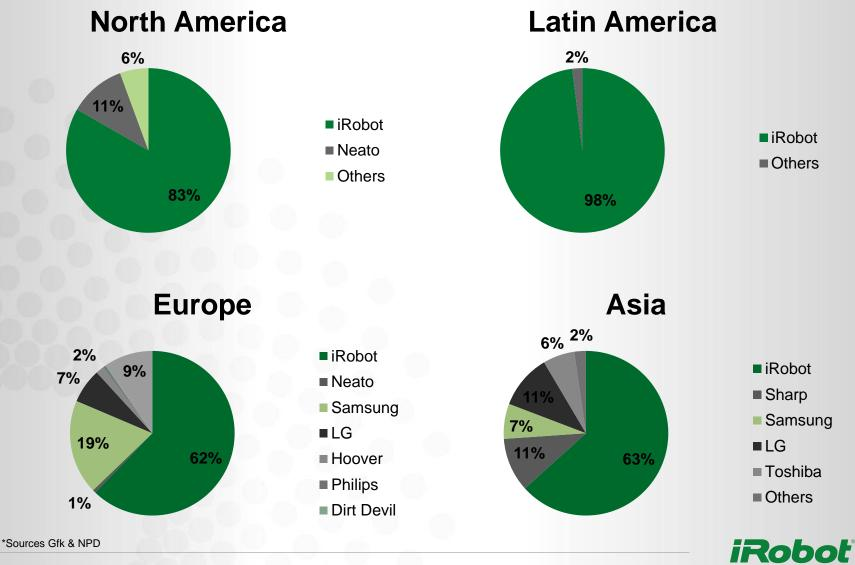


*Source: vacuum cleaners >\$200 USD, 2012 retail prices (based on NPD, GfK, Euromonitor)

February 2014

iRobot

Robotic Floor Care Global Market Share

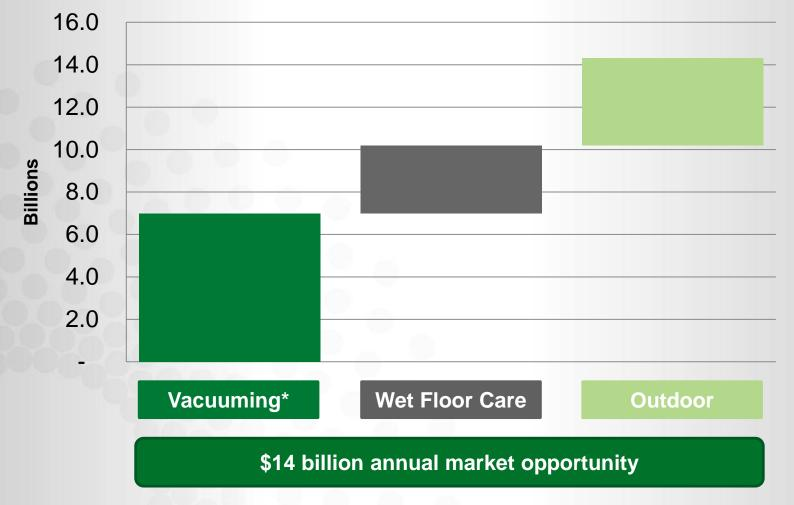


February 2014

9/3/13 – Consumer Reports – Roomba 760 rated superior when compared with LG Hom-Bot Square LRV790R and Neato XV-21

Global Home Maintenance Market Opportunity

Total Available Market



*Source: vacuum cleaners >\$200 USD, retail prices (based on NPD, GfK, Euromonitor)

iRoboť

Defense & Security Products



iRobot 310 SUGV

iRobot 110 FirstLook

Revenue Drivers

- International
- Domestic non-DoD: Nuclear/State & Local
- DoD
 - PLR: Upgrades/Sustainment
 - Commercial Off The Shelf units: FirstLook/PackBot/SUGV

Other Initiatives

Focused on influencing future DoD requirements



iRobot Ava™ Platform



- Breakthrough mobile robotics platform
- Able to move autonomously with complete safety throughout indoor facilities
- Simple user interface just point and click



Immediate Market Focus

RP- VITA Health Care Telepresence InTouch Health



Annual video telemedicine market is expected to grow to \$1B by 2016*. iRobot estimates that 10% will be robotic telemedicine.

* 2011 report from InMedica – unit of IMS Research

Ava 500 Video Collaboration Cisco



Annual Personal Video market is expected to reach \$1.1B by 2017**. iRobot estimates that Video Collaboration market will be 10%.

** IDC

Partnering to address broad market opportunity

iRobot

Our Commitment: Grow Shareholder Value

Financial Targets - 2016

- Revenue Mid to high teen CAGR
- Adjusted EBITDA Margin High teens
- OCF High single digit cash flow margin

Build investor confidence



Path to Achieving Financial Targets

Revenue Growth

- Home primary driver via both product and market expansion
 - Remote Presence will start to contribute over the next few years
- Gross Margin
 - Improvements in product quality reduces returns and lowers warranty cost
 - Leverage supply chain centralization to control/reduce cost
- Opex
 - Leverage from shared service model and revenue growth
 - Investment discipline



Capital Allocation Strategy – Cash Priorities

- Rebuild cash position post acquisition of ER
 - 12/31/13 = \$187M; 9/30/12 = \$190M
- Investment/acquisition opportunities
- Purchase of stock under \$25M buy back plan

Cash generation to leverage Robot industry investment options



Full-year expectations

	<u>FY 2013</u>	FY 2014**	<u>B/(W)</u>
Revenue (\$M)	487	560 – 570	15 - 17%
EPS (\$)	0.94*	1.00 – 1.15	6 – 17%
Adjusted EBITDA (\$M)	62	74 - 78	19 – 26%

Home Robot driving growth

* Favorably impacted by \$0.18** Guidance provided February 5, 2014

February 2014



Investment Thesis

- 2014 revenue growth of 15 17%
- Home Robots will drive iRobot growth and profitability for the next couple of years
- Addressable markets are huge and growing
- Continued investment in high growth and emerging high potential remote presence business
- iRobot's foundational technologies enable significant & sustainable competitive advantage
- Commitment to generating profitable growth

