

Raymond James' 11th Annual North American Equities Conference September 22, 2015



Forward Looking Statements

- Certain statements made in this presentation that are not based on historical information are forward-looking statements which are made pursuant to the safe harbor provisions of the Private Securities Litigation Reform Act of 1995.
- These statements are neither promises nor guarantees, but are subject to a variety of risks and uncertainties, many of which are beyond our control, which could cause actual results to differ materially from those contemplated in these forward-looking statements.
- Investors are cautioned not to place undue reliance on these forward-looking statements, which speak only as of the date hereof. iRobot Corporation undertakes no obligation to update or revise the information contained in this presentation, whether as a result of new information, future events or circumstances or otherwise.
- This presentation contains various non-GAAP financial measures as defined by SEC Regulation G, including Adjusted EBITDA, which we define as Earnings Before Interest, Taxes, Depreciation, Amortization, merger and acquisition expenses, restructuring expenses, net intellectual property litigation expenses and non-cash stock compensation expense. The most directly comparable GAAP financial measures and a reconciliation of the differences between the GAAP financial measures and the non-GAAP financial measures are posted on the investor relations page of our web site at www.irobot.com.
- For additional disclosure regarding these and other risks faced by iRobot Corporation, see the disclosure contained in our public filings with the Securities and Exchange Commission.

iRobot

iRobot – The Robot Company

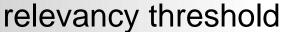
- Global Technology Company Empowering people to accomplish more through practical robots
- Robotic technology solutions currently serving 3 market verticals:
 - Home maintenance market Roomba, Scooba, Braava, Mirra
 - Defense & Security SUGV, FirstLook, PackBot, Kobra
 - Emerging video collaboration markets Ava 500, RP-VITA
- Huge addressable markets
 - Formidable IP portfolio
 - Market-leading brand recognition
 - First mover advantage

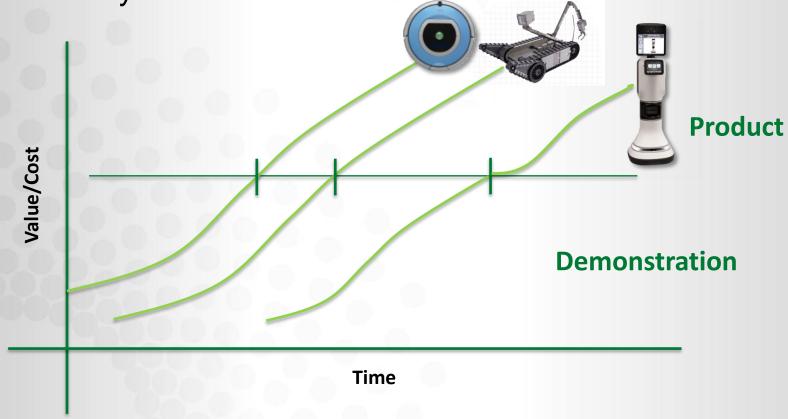
More than two decades of global robotic-technology market leadership

iRobot^{*}

The Emerging Robot Industry

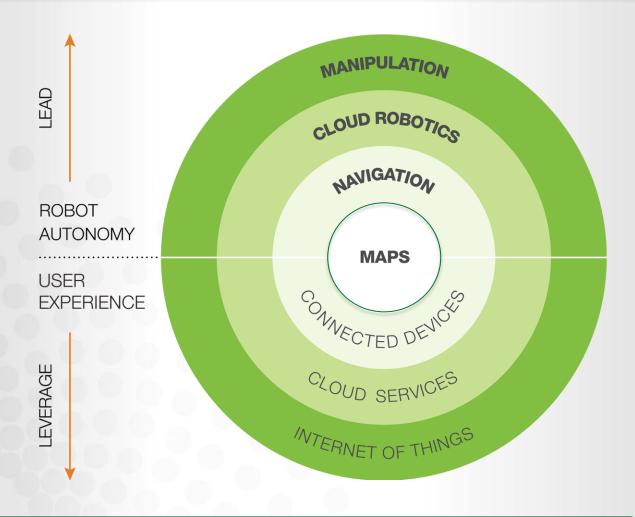
New capabilities unlock new opportunities to cross the







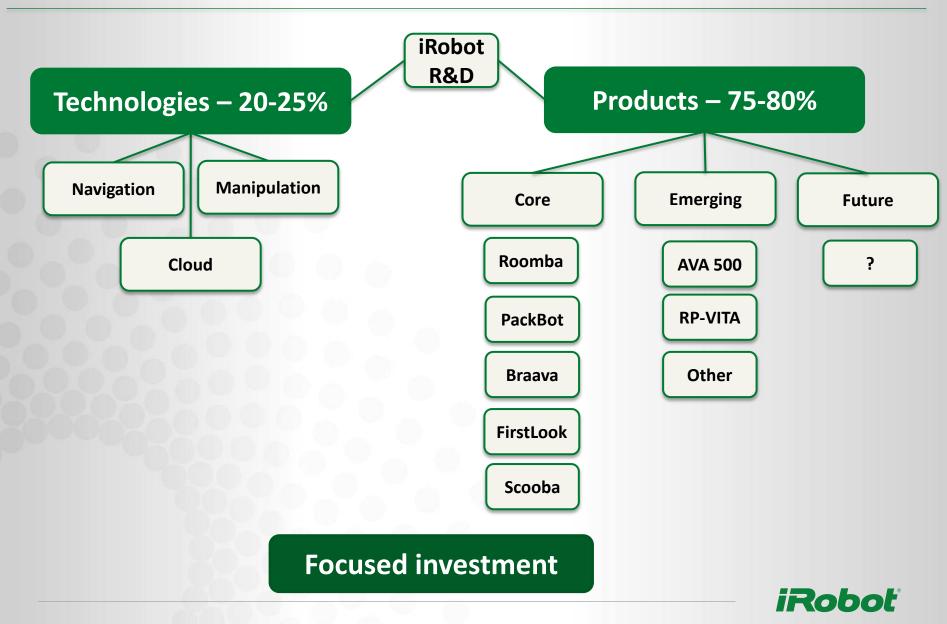
Technology Strategy



Navigation – Near term focus



Internal R&D Prioritization Framework



Patent Portfolio — Roomba

98 U.S. Patents*

Covering Roomba Technology



188 International Patents*

Covering Roomba Technology



* As of May 2014

Company-wide: 340 US and 400 International Patents

iRobot

Home Robot Products













Flagship product
Driving iRobot revenue growth
NEW iRobot Roomba® 980
Vacuum Cleaning Robot

More Than 14 Million Home Robots Sold Since 2002 Currently Sold in More Than 60 Countries



NEW iRobot Roomba® 980

The Power to Change the Way You Clean





New Features:

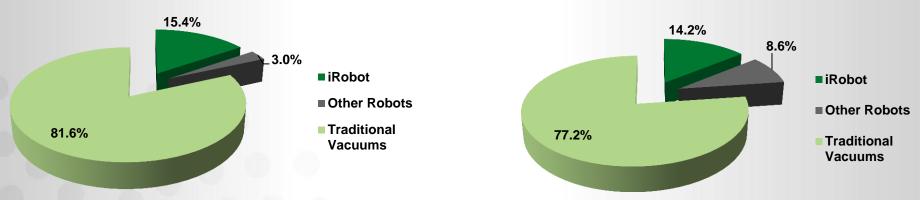
- SMART: First Roomba to combine adaptive navigation with visual localization to clean for up to two hours¹, recharging and resuming as needed until it cleans an entire level of a home
- **SIMPLE:** iRobot Smart phone HOME App gives users control over their Roomba 980 from anywhere, anytime
- CLEAN: AeroForce™ Cleaning System with Carpet Boost detects carpeted floors and provides 2X the cleaning performance² where it's needed most



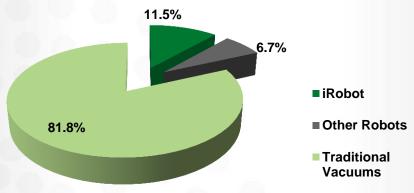
Huge Addressable Markets



EMEA - \$2.7 billion



APAC - \$2.3 billion

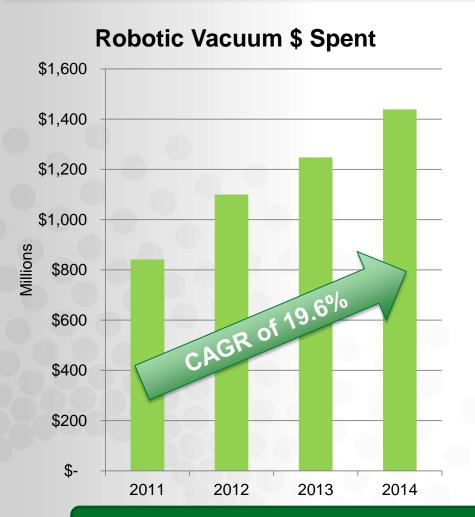


\$7.2 billion annual market opportunity

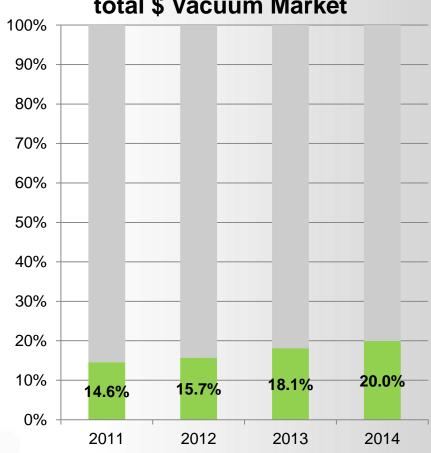
Source: Vacuum Cleaners >\$200 USD, 2014 retail prices (based on NPD, GfK, Euromonitor, iRobot internal data)

iRobot

Robotic Vacuum Market



Robotic Vacuum \$ as % of total \$ Vacuum Market

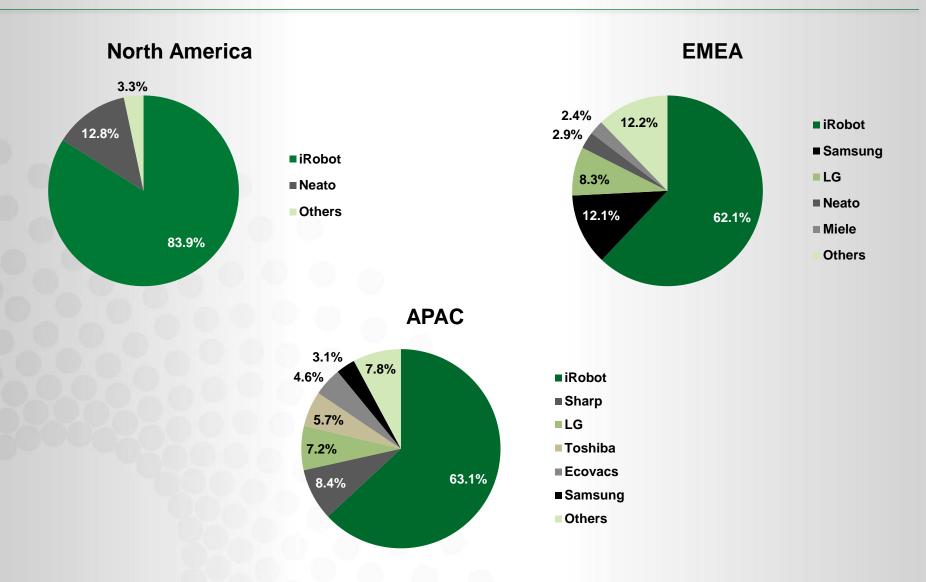


Strong growth continues in robotic vacuum cleaning market

Source: *GfK, NPD, Euromonitor, iRobot data – 2014
**Vacuum cleaners >\$200/robotic vacuum revenues



Robotic Vacuum Global Retail \$ Market Share



Source: 2014 NPD, GfK, Euromonitor, iRobot internal data, Robotic Vacuum Cleaners >\$200 retail prices

iRobot

Defense & Security Products

110 FirstLook



Compact, Rugged, Throwable



Ultimate Modularity



Near Term Growth Drivers

- DoD Upgrades New Capabilities
- International Sales

310 SUGV



Fully Capable and Backpack-Portable

710 Kobra



Next Generation Force-Multiplier



D&S-A Worldwide Market Rio2016 FIFA WORLD CUP Brasil

Expanding markets and opportunities worldwide



Remote Presence Markets

Navigate & Interact In Complex Real World Environments



Video Collaboration Ava 500



Telemedicine RP-VITA

Investing to improve scalability of solution

iRobot[®]

2015 Expectations

\$M (except EPS)	FY'15*	Q3'15*
Revenue	625 - 635	143 - 146
YoY Growth %	12 - 14%	0 - 2%
EPS\$	\$1.25 - \$1.35	\$0.20 - \$0.24
EBITDA	85 - 90	17 - 19

Q2 2015 exceeded expectations

iRobot

^{*}Expectations provided July 21, 2015

Financial Progression



Note: 3yr Financial Targets provided in 2013 – Mid to High Teen Revenue CAGR and High Teen Adjusted EBITDA Margin

Driving Shareholder Value

* Midpoint of expectations provided on July 21, 2015

iRobot

Capital Allocation Priorities

- Build cash through strong OCF
- Evaluation of investment/acquisition opportunities
- Opportunistically purchase stock under expanded share repurchase program

Cash generation to support further Robot industry investments

iRobot

Investment Thesis

- Home Robots will drive iRobot growth and profitability for the next couple of years
- Addressable markets are large and growing
- Strong balance sheet allows for acquisitions and stock repurchase
- iRobot's foundational technologies enable sustainable competitive advantage
- Commitment to generating profitable growth and building shareholder value

iRobot